REVIEW ARTICLE



Increasing root biomass derived carbon input to agricultural soils by genotype selection – a review

Henrike Heinemann · Juliane Hirte · Felix Seidel · Axel Don[®]

Received: 22 February 2023 / Accepted: 8 May 2023 © The Author(s) 2023

Abstract

Background and aims Soil carbon sequestration can play an important role in mitigating climate change. Higher organic C inputs to agricultural soils are needed in order to increase soil organic carbon (SOC) stocks. Genotype selection and breeding towards increased root biomass may enhance root C inputs to the soil and could therefore be a promising, easy-to-implement management option for potentially increasing C sequestration. However, an increase in root C inputs may compromise yield, which is not desirable in terms of food security.

Methods Data from 13 global studies with field experiments were compiled in order to estimate the potential of optimised genotype selection for enhancing root biomass without compromising the yield of winter wheat, spring wheat, silage maize, winter rapeseed and sunflower. A lack of data on the effect

Responsible Editor: Eva Oburger.

Supplementary Information The online version contains supplementary material available at https://doi.org/10.1007/s11104-023-06068-6.

H. Heinemann · F. Seidel · A. Don (⊠) Thünen Institute of Climate-Smart Agriculture, Bundesallee 65, 38116 Braunschweig, Germany e-mail: axel.don@thuenen.de

J. Hirte

Agroscope, Reckenholzstrasse 191, 8046 Zürich, Switzerland

of variety on rhizodeposition was identified which thus had to be excluded.

Results Systematic genotype selection increased mean yields by 52% and mean root biomass by 22% across all crops and sites. A median root C increase of 6.7% for spring wheat, 6.8% for winter rapeseed, 12.2% for silage maize, 21.6% for winter wheat and 26.4% for sunflower would be possible without a yield reduction.

Conclusion Overall, this review demonstrates that optimised genotype selection can be a win-win option for increasing root biomass C input to soil while maintaining or even enhancing yield.

Keywords Root biomass · Root carbon inputs · Root to shoot ratio · Climate change mitigation · Carbon sequestration

Introduction

Soils store more than half of all terrestrial carbon (C) (Jobbagy and Jackson 2000) and can be a sink or source for atmospheric CO_2 (Lal 2004). The accumulation of C in soils could therefore play an important role in mitigating climate change and sustaining agricultural productivity and soil health (Lal 2004). In order to build up soil organic carbon (SOC) stocks in agricultural soils or maintain them with a changing climate, increased organic carbon (OC) inputs are needed (Riggers et al. 2021). Various management

strategies for SOC sequestration have been identified, such as minimising bare fallow periods, adjusting nitrogen (N) fertilisation, increasing the recycling of organic material, and non-harvesting of crop residues (Kätterer et al. 2012; Paustian et al. 2016). However, aboveground biomass is used in many ways, such as for food and fodder, but also as a renewable source of energy or fibre. Thus, there is limited potential for increasing aboveground C inputs to soils without compromising other agricultural targets. In contrast, there is hardly any competing use for most crop roots as they are non-harvestable. This does not apply for crops where the roots are the agricultural product such as sugar beet, carrots and potatoes as their underground storage organs are completely harvested and removed from the field. In agricultural soils, crop roots are the major source of SOC (Poeplau et al. 2021) as root C has a residence time in soils two to three times longer than that of other crop residues or manure-derived C inputs (Kätterer et al. 2011; Menichetti et al. 2015) and is therefore more effective at maintaining and building up SOC. Therefore, enhancing root biomass could introduce additional OC into agricultural soils and thus become an option for potentially sequestering C in soils.

Unfortunately, the quantification of root C inputs in field experiments is labour intensive, and methods vary greatly and are hard to compare (Freschet et al. 2021). Therefore, in soil C modelling, root C inputs are mostly estimated from crop yields using allometric functions (Keel et al. 2017). These allometric functions are specific to crop type and relate the yield to the amount of aboveground and belowground plant biomass, including the root:shoot ratio (Jacobs et al. 2020; Keel et al. 2017). There are no genotype-specific allometric functions due to an absence of data, but the few existing studies suggest varying root:shoot ratios between genotypes. For example, Fang et al. (2017) found a root:shoot ratio of 1.13 in a wheat landrace, while two modern cultivars had root:shoot ratios of 0.61 and 0.81. Thus, genotypic variability is a cause of considerable uncertainty around SOC projections in agriculture. This variability does, however, offer great potential for increasing root biomass C inputs, which is assessed in this study.

It is difficult to reduce these uncertainties and even more challenging to maintain current cropland productivity in light of climate change with increasing extreme weather events (Anderson et al. 2020) because agricultural production is very site dependent. Higher temperatures may limit root growth, alter root system architecture, and reduce root:shoot ratios (Koevoets et al. 2016). Lynch (2013) suggested introducing a new ideotype of maize roots adapted to climate change, where the deep steep roots would optimise water and nitrogen acquisition.

Optimised genotype selection and breeding towards more roots in general may enhance yield stability under future climatic conditions and be key to successful climate change adaptation by agricultural systems of the future. However, roots have not so far been a focus for breeders, and there is very limited knowledge about the root biomass of different genotypes of various crop types. This review compiled existing studies and experimental data on root biomass, aboveground biomass and the yield of different genotypes of arable crops in order to estimate the potential of genotype selection for enhancing root biomass and thereby root biomass C inputs into agricultural soils. The hypotheses of this review were: (a) genotypes of arable crops differ significantly in root biomass, (b) it is possible to increase root biomass while maintaining yield, and (c) the root:shoot ratio differs significantly between different genotypes of arable crops.

Material and methods

Data collection

To quantify the effects of genotype selection on root biomass C inputs, a literature survey was conducted using the electronic databases Scopus and ISI Web of Science to identify studies that have measured root biomass, aboveground biomass and the yield of different genotypes of important arable crops. This survey focused on the agricultural annual crops of wheat, oilseed rape, maize, barley, rye, sunflower, triticale, potato and sugar beet. The following search terms were used: crop root genotype OR crop root cultivar, with results refined by biomass OR matter in "Article Title, Abstract or Keywords". The results from both databases were merged, and resulted in 1348 studies as an output of the search. In addition, an unpublished dataset from Switzerland was provided by Andreas Hund et al. (not published).

In the present study, it was necessary to depict at least a small population at each site, thus a minimum of four genotypes per study were needed. This led to the identification of 198 studies with a sufficient number of genotypes. Studies that did not provide the necessary information were excluded by the criteria outlined in Supplementary Fig. 1: i) studies where different genotypes of one crop were not grown at the same site, ii) greenhouse trials and experiments with plants grown in pots, and iii) studies where root biomass, shoot biomass and yield were measured before anthesis or were missing. These requirements led to a dataset of 13 studies (see Table 1). No appropriate data for barley, rye, triticale, potato and sugar beet were found. If different water or fertilisation treatments were available in the study, treatment close to agricultural practice was considered to avoid effects caused by water stress or large fertilisation differences.

For data presented graphically, the authors were contacted to provide data or data were extracted using WebPlotDigitizer (Ankit Rohatgi 2021). Furthermore,

Code	Location	Crop	MAT (°C) of the samp	MAP (mm) pling year	Number of genotypes	Sampling depth (cm)	Author	DOI
BE-Bas BE-Mar BE-Rav	Bassevelde, Belgium Marelbeke, Belgium Ravels, Belgium	Silage maize	18.6	860	8	0–30	Xu et al. 2020	https://doi.org/10. 1016/j.eja.2020. 126121
CH-Zür	Zürich, Switzer- land	Winter wheat	9.7	1463	8	0–20	Hund et al.	Not published
CN-Lis	Lishu, China	Silage maize	6.8	580	8	0–35	Shao et al. 2019	https://doi.org/10. 1007/s11104- 019-03964-8
DE-Ost	Ostenfeld, Ger- many	Silage maize	8.9	847	10	0–60	Taube et al. 2020	https://doi.org/10. 3389/fpls.2020. 01214
FR-Cle	Clermont-Fer- rand, France	Winter wheat	10.1	975	16	0–30	Allard et al. 2013	https://doi.org/10. 1016/j.eja.2012. 12.004
FR-LeR	Le Rheu, France	Winter rape	11.9	737	6	0–100	Vazquez- Carrasquer et al. 2021	https://doi.org/10. 3389/fpls.2021. 641459
IN-His	Hisar, India	Winter wheat	25.3	509	5	0-100	Tyagi et al. 2004	_
IN-Nas	Nashipur, India	Spring wheat	25.78	1518.4	10	0–10	Jahan et al. 2019	https://doi.org/10. 30848/PJB20 19-2(11)
IN-Tez	Tezpur, India	Winter wheat	24	740	7	0–30	Baruah et al. 2017	https://doi.org/10. 1071/FP17029
IR-Tab	Tabriz, Iran	Winter rape	16	1360	14	0–100	Norouzi et al. 2008	https://doi.org/10. 1234/4.2008. 1230
MX-Obr	Obregon, Mexico	Spring wheat	24.9	361	10	0–120	Lopes et al. 2011	https://doi.org/ 10.2135/crops ci2010.07.0445
PK-Fai	Faisalabad, Pakistan	Sunflower	24.8	526	12	0–100	Rauf et al. 2008	https://doi.org/ 10.1080/09064 710701628958
ZA-Kwa	KwaZulu-Natal, South Africa	Winter wheat	18	738	99	0–60	Mathew et al. 2019	https://doi.org/10. 1111/jac.12332

Table 1 Overview of the studies included

data on soil texture, mean annual precipitation (MAP) and mean annual temperature (MAT) were compiled as potential explanatory variables. If there was no information on MAP and MAT, the gaps were filled with data from weatherbase.com, selecting the closest weather station.

Calculations & statistics

Equations developed by Fan et al. (2016) were used to extrapolate root biomass to be able to compare the different studies and sampling depths (see Eq. 1):

$$R_{d} = R_{d_{obs}} \times \frac{1 + \left(\frac{d}{d_{a}}\right)^{c} + \left[1 - \frac{1}{1 + \left(\frac{d_{max}}{d_{a}}\right)^{c}}\right] \times d}{1 + \left(\frac{d_{obs}}{d_{a}}\right)^{c} + \left[1 - \frac{1}{1 + \left(\frac{d_{max}}{d_{a}}\right)^{c}}\right] \times d_{obs}}$$
(1)

where R_d is the root mass for the selected depth d. All root biomass data were harmonised for the depth 100 cm. $R_{d_{obs}}$ is the root mass for the observed depth and d_{max} is the crop-specific maximum rooting depth derived from the literature. d_a , d_{max} and c are the fitted equation parameters for each crop (Fan et al. 2016) (see Table 2).

To harmonise the various studies and make the data comparable, area-related units (Mg ha⁻¹) were calculated. If biomass per plant was assessed in the studies, plant densities were estimated based on available information on seeds m^{-2} , row spacing and germination rate to upscale to area-related units.

Following Bolinder et al. (2007), a root biomass C content of 45% was assumed to calculate total root C, but root exudates were not considered. As the objective of the review was to estimate the potential increase in root biomass C inputs based on variety selection, the maximum and average root

Table 2 Estimated parameters for root biomass calculationfrom Fan et al. (2016)

Crop	d_a	d_{max}	с
Wheat	17.2	150.4	-1.286
Maize	14.9	118.3	-1.151
Rapeseed	9.9	105.6	-0.473
Sunflower	10.0	133.0	-0.671

(3)

biomass observed in a study/population needed to be compared. Thus, it was assumed that the variability between the selected genotypes was representative of the entire population and the data distribution was skewed towards lower biomasses. Thus, the genotype with the median root biomass was identified and the corresponding yield used as the reference for this population:

Potential root C increase = root
$$C_{genotype}$$
 - root $C_{reference}$
(2)
Potential yield increase = yield_{genotype} - yield_{reference}

To test for differences in the response variables of root biomass and root:shoot ratio, we fitted linear mixed-effects models to the data with lme4 (Bates et al. 2015). As none of the studies had used the same genotypes, the data were perfectly nested and it was not possible to test for differences between genotypes. To test for differences between means of locations or crops, these were modelled as fixed effects. To test for correlations between root biomass and climate variables, for example, location was treated as a random effect to account for different site-specific sources of variance in the root data.

All the calculations were performed with R Studio (R Core Team 2020), R version 4.1.3, using the package Tidyverse (Wickham et al. 2019).

Results

Root biomass

Overall, 13 studies were collected with a total of 212 genotypes of winter wheat, spring wheat, winter rapeseed, silage maize and sunflower under various growing conditions. The median root biomass among all crops was 1.5 Mg ha⁻¹ yr⁻¹, while the variation across median per crop ranged from 1.33 to 2.39 Mg ha⁻¹ yr⁻¹ (Table 3). The variation in root biomass between crops, expressed as the standard deviation, was 0.57 Mg ha⁻¹ yr⁻¹, and the mean standard deviation of genotypes within sites within crops was 0.40 Mg ha⁻¹ yr⁻¹. Root biomass did not differ significantly between crops in this small dataset.

Among all the sites, winter wheat had a median root biomass of 1.33 Mg ha⁻¹ yr⁻¹ (CV=57.21),

Table 3 Variation in rootbiomass per crop type.	Crop	Silage maize	Spring wheat	Sunflower	Winter rapeseed	Winter wheat
CV is the coefficient of	Standard deviation	0.43	0.47	0.45	0.60	0.92
variation in per cent. Standard deviation,	CV [%]	25.66	31.13	29.22	23.60	57.21
maximum, median and	Maximum	2.49	2.87	2.44	3.82	6.56
minimum are given in the	Median	1.72	1.51	1.46	2.39	1.33
unit Mg ha ⁻¹ yr ⁻¹	Minimum	0.90	0.67	1.00	1.71	0.76

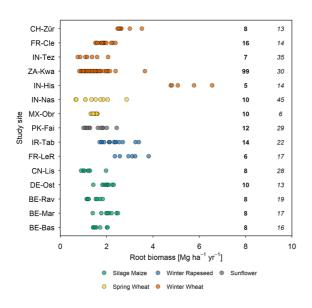


Fig. 1 Belowground biomass of all genotypes of field-grown crop types. The number of genotypes tested at each study site (n) is displayed in bold; the coefficients of variation [%] (CV) are depicted in italics

silage maize had a median root biomass of 1.72 Mg ha⁻¹ yr⁻¹ (CV=25.66), and winter rapeseed had the highest median root biomass of all the crops at 2.39 Mg ha⁻¹ yr⁻¹ (CV = 23.60). The only study on sunflower showed a median root biomass of 1.46 Mg ha⁻¹ yr⁻¹ (CV = 29.22) (Table 3). The root biomass per genotype is displayed in Fig. 1.

Aboveground biomass

Aboveground biomass had a median value of 10.62 Mg ha^{-1} yr⁻¹ and ranged between 2.92 and 26.21 Mg ha⁻¹ yr⁻¹ among all crops. Aboveground biomass was not correlated with MAT, MAP or clay content (Supplement Table 1). The yield (total aboveground biomass) of silage maize was significantly higher, at 21 ± 5 Mg ha⁻¹ yr⁻¹, than the grain yield of

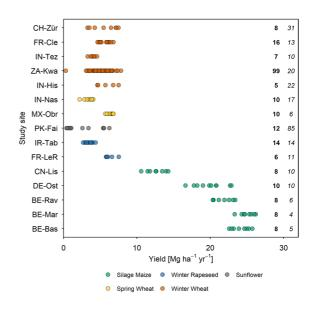


Fig. 2 Yield (total aboveground biomass of silage maize and grain yield of spring wheat, winter wheat, sunflower and winter rapeseed) of all genotypes. The number of genotypes tested at each study site (n) is displayed in bold; the coefficients of variation [%] (CV) are depicted in italics

all other crops (p < 0.05). The ranges of total aboveground biomass yield and grain yield per study site are depicted in Fig. 2.

Silage maize showed a median yield of 22.26 Mg ha^{-1} yr⁻¹ with a CV of 22.19% (Table 4). The median yield of winter wheat was 5.15 Mg ha⁻¹ yr⁻¹ (CV = 20.69%) and for spring wheat it was 4.88 Mg ha⁻¹ yr⁻¹ (CV = 31.98%). Winter rapeseed had a median yield of 3.73 Mg ha^{-1} yr⁻¹ (CV = 33.04%). The only study on sunflowers showed a median yield of 1.81 Mg ha⁻¹ yr⁻¹ (CV = 84.67%).

Sixty-three of the 212 genotypes included in this study showed potential for increasing root biomass C without compromising yield. The potential for increasing root biomass C inputs (Eq. 2) and yield (Eq. 3) did not seem to follow a positive correlation;

Table 4 Variation in yield (total aboveground biomass of silage maize and grain yield of spring wheat, winter wheat, sunflower and winter rapeseed) per crop type. CV is the coef-

ficient of variation in per cent. Standard deviation, maximum, median and minimum are given in the unit Mg ha⁻¹ yr⁻¹

Crop	Silage maize	Spring wheat	Sunflower	Winter rapeseed	Winter wheat	
Standard deviation	4.58	1.57	2.33	1.43	1.07	
CV [%]	22.19	31.98	84.67	33.04	20.69	
Maximum	26.21	6.80	6.24	7.54	7.83	
Median	22.26	4.88	1.81	3.73	5.15	
Minimum	10.58	2.20	0.43	2.68	0.30	

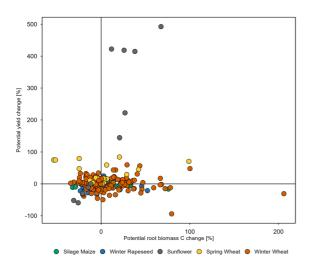


Fig. 3 Relative potential yield and root biomass C change [%] of all field-grown genotypes in comparison with the median root biomass of each study's genotype and its corresponding yield

there appeared to be either a large yield increase or a large root biomass and therefore root biomass C input increase, but not both (Fig. 4).

The greatest potential for increasing root biomass C without compromising yield was observed in winter wheat (0.67 Mg C ha⁻¹ yr⁻¹), followed by spring wheat (0.64 Mg C ha^{-1} yr⁻¹). The median potential yield increase varied from 0.34 Mg ha⁻¹ yr⁻¹ (winter rapeseed) to 6.63 Mg ha^{-1} yr⁻¹ (sunflower). Sunflower also showed the greatest potential for increasing yield (4.43 Mg C ha^{-1} yr⁻¹) (Fig. 3).

Root:shoot ratios

Root:shoot ratios had a median of 0.13, and ranged between 0.05 and 0.80 among all crops. Winter wheat showed a median root:shoot ratio of 0.15 (CV=66.59%), which was the highest median root:shoot ratio of all crops with the highest variation. Winter rapeseed had a similar root:shoot ratio of 0.14, but a lower variability (CV = 16.46%). Spring wheat had a median root: shoot ratio of 0.12 (CV=51.38%). Sunflower and silage maize had the lowest median root:shoot ratios (0.09 and 0.08) of all crops, but sunflower showed more variability (CV=58.81%) than silage maize (CV=28.57%). Winter wheat, summer wheat and sunflower seemed to be more flexible than silage maize and winter rapeseed (Table 5, Fig. 4).

Discussion

Can genotype selection increase root biomass C inputs to soil?

The presented data show that there is a great variability in root biomass production between different genotypes

Table 5 Variation ofroot:shoot ratios per crop	Crop	Silage maize	Spring wheat	Sunflower	Winter rapeseed	Winter wheat
type. CV is the coefficient	Standard deviation	0.02	0.08	0.06	0.02	0.12
of variation in per cent	CV [%]	28.57	51.38	58.81	16.46	66.59
	Maximum	0.19	0.37	0.25	0.22	0.80
	Median	0.08	0.12	0.09	0.14	0.15
	Minimum	0.05	0.09	0.05	0.12	0.09

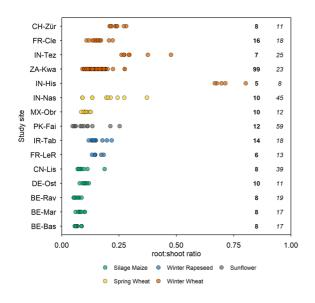


Fig. 4 Root:shoot ratios of all genotypes of field-grown crop types. The number of genotypes tested at each study site (n) is displayed in bold; the coefficients of variation [%] (CV) are depicted in italics

of a given crop, with a factor 1 to 4 between the genotypes with the lowest and highest root biomass at the same site. Therefore, optimised genotype selection can increase root biomass C inputs to the soil by selecting genotypes that grow more root biomass. The C bound in this additional root biomass can in turn contribute to potentially increasing SOC stocks (Kätterer et al. 2012). Breeding efforts in recent decades have resulted in increasing yields (Fischer and Edmeades 2010) by focusing on the water and nutrient uptake of the root system, but not on the size of the root system (van Noordwijk and de Willigen 1987; Kell 2011; Lynch and Wojciechowski 2015). Thus, modern varieties are known to grow fewer roots per plant and have smaller root systems than older varieties (Fradgley et al. 2020; Zhu et al. 2019). This might give the impression that in modern genotypes of common crops it is not feasible to increase root biomass C inputs to agricultural soils. To test this assumption, Taube et al. (2020) recreated a timeline of the breeding progress in silage maize in Germany from 1970 to 2012. It showed that root biomass did not increase significantly as the advances in breeding were being made, even though yield increased by 0.13 t ha⁻¹ year⁻¹. Thus, they concluded that newer genotypes are not likely to enhance the C sequestration potential through higher root biomass C inputs. The dataset from this review contradicts this conclusion because 14 of the 26 silage maize genotypes included in this study showed potential to increase root biomass and therefore root biomass C inputs to agricultural soil by a mean of 0.14 Mg C ha⁻¹ yr⁻¹ (17.6%). For example, the genotype Ronaldinio showed a higher yield than the median (+ 2.71 Mg ha⁻¹ yr⁻¹) and the highest root biomass (+ 0.13 Mg ha⁻¹ yr⁻¹) in the study by Taube et al. (2020). Thus, modern genotypes of maize are also able to increase root biomass C inputs to agricultural soils. Due to constant root:shoot ratios in maize, this surplus of root biomass C could be a consequence of the yield progress in silage maize.

Fang et al. (2017) compared three winter wheat genotypes: one landrace and two newer cultivars (released in 2004 and 2014). The landrace produced 34-38% more topsoil root mass and 36-62% less subsoil root biomass under rain-fed conditions than the newer genotypes. Generally, the landrace produced more root biomass (226 g m⁻² yr⁻¹) under rain-fed conditions than the newer cultivars (170 g m⁻² yr⁻¹) and 203 g m⁻² yr⁻¹) (Fang et al. 2017). Since only modern genotypes of winter wheat were represented in these data, but root biomass production still differed by 86.4 to 283 g m⁻² yr⁻¹ between the genotype with the lowest and the highest root biomass at the same site, it could be concluded that modern winter wheat genotypes can also increase OC inputs to soils.

Besides root biomass C input from actual root biomass, there is another source of OC input from the roots - rhizodeposition. Rhizodeposition is estimated to be half the root biomass of crops (Pausch and Kuzyakov 2018), and it depends on the degree of mycorrhizal colonisation since mycorrhiza can substitute functions of exudates (Jones et al. 2004). Neither rhizodeposition nor mycorrhization was included in this review as the data availability on this topic is extremely limited and would not allow for proper evaluation. Van de Broek et al. (2020) found no significant differences in net rhizodeposition between two old and two new wheat cultivars. A recent study by Chaplot et al. (2023) indicates that rhizodeposition differ by genotype. But there is no evidence that higher root biomass comes at the expense of rhizodeposition (Hirte et al. 2018; Pausch and Kuzyakov 2018). The key take away from this is that more studies on this topic are needed as we do not have enough reliable data on how rhizodeposition changes between different varieties. However, what we do know is that mycorrhizal colonisation varies between

genotypes. Al-Karaki and Al-Raddad (1997) found a higher mycorrhizal colonisation on a drought-resistant wheat genotype than on a drought-sensitive genotype. Singh et al. (2012) showed that the mycorrhizal colonisation varied depending on genotype and fertilisation intensity, demonstrating that rhizodeposition and its dependency on mycorrhizal colonisation is another factor that needs to be considered when estimating OC inputs from roots, but was neglected in this study. In general, root data are scarce and more research is needed if reliable conclusions are to be drawn.

Does genotype selection for increased root biomass compromise yield?

The data suggested that increased root biomass does not necessarily compromise yield (Fig. 3). In fact, the opposite was the case because there seemed to be broad potential for increasing root biomass without compromising yield in all crops. If farmers select the best yielding genotype, it is highly probable that they are also selecting for the highest root biomass C input. Mathew et al. (2019) showed that both aims of genotype selection – higher grain yields to sustain food production and higher root biomass C inputs for potentially increased C sequestration - can be achieved simultaneously. Notably, an increase of belowground biomass does not necessarily result in an equivalent decline of aboveground biomass as both are more likely to feed each other than not (Kell 2012). Poorter et al. (2012) suggested that biomass allocation might be controlled by the source and sink strength of all organs.

Grain yield was moderately positively correlated with root biomass under non-stressed conditions, but even more strongly and highly significantly positively correlated with root biomass and root:shoot ratio under drought stress (Mathew et al. 2019). In a similar experiment with 34 wheat genotypes, Severini et al. (2020) found that their own experiment had a much larger effect on the variation of biomass and yield than the genotype group. This led to the question of whether abiotic factors alter the yield and root biomass of genotypes even more than genetic variability. This knowledge gap could be filled by variety testing for climate change adaptation. Testing several genotypes under different climatic conditions without neglecting the "hidden part" of the plant could provide detailed insight into the actual possibilities and limitations of optimised genotype selection. Data on the roots of different genotypes at the maturity stage and corresponding yields are currently limited. More information on mature plants is needed because Bai et al. (2019) reported that laboratory seedling root screens did not predict the root growth of wheat genotypes in the field.

Roots are thought to play a key role when adapting food production to climate change (Kell 2012; Lynch and Wojciechowski 2015). Deeper rooting enhances water and nitrogen acquisition in many agroecosystems (Lynch 2013), while larger fine root proliferation and a higher mycorrhizal abundance in the topsoil increase phosphorus capture (Niu et al. 2013). But an increased root biomass does not necessarily equal a larger root system with benefits for resource acquisition and thus may not always be beneficial for the plant if under abiotic stress. Deeper crop rooting is also promoted as a C sequestration measure in the subsoil (Kell 2012; Lynch and Wojciechowski 2015). Optimised genotype selection and breeding towards generally more and/or deeper roots may thus enhance yield stability under future climatic conditions with increased drought events during their vegetation period in Europe.

Variation of root:shoot ratios – impact and potential of genotypes

The aboveground to belowground biomass, as displayed in the root:shoot ratio, is known to vary widely with environmental conditions and with management (Bolinder et al. 1997; Plaza-Bonilla et al. 2014; Keel et al. 2017). For example, the root:shoot ratio of conventional and organic winter wheat differed significantly from 0.09 (conventional) to 0.15 (organic) at flowering at eight field sites in Switzerland (Hirte et al. 2021). Even under homogeneous, optimal growth conditions in a greenhouse, the mean root:shoot ratio of 297 genotypes of spring wheat varied from 0.18 to 4.1 (Narayanan et al. 2014). The root:shoot ratios calculated in the present study are comparable to those mentioned above. The lowest root:shoot ratios ranged from 0.11 to 0.22 in Clermont-Ferrand, France and were higher in Hisar, India, where they ranged from 0.67 to 0.80. The included study by Mathew et al. (2019) reported significant variations among 100 genotypes of winter wheat, ranging from 0.03 to 3.04. Fang et al. (2017) also observed significant differences between three genotypes of winter wheat, which ranged from 0.61 to 1.13. In contrast, some studies found no

significant difference between root:shoot ratios of different genotypes (Bolinder et al. 1997; Xu et al. 2020; van de Broek et al. 2020). Van de Broek et al. (2020) conducted a mesocosm experiment that could have altered the root:shoot ratio in comparison with field experiments. The similar root:shoot ratios found by Bolinder et al. (1997) could be due to the genetic and functional equality of the genotypes.

Root:shoot ratios for silage maize ranged between 0.05 (Belgium, Ravels) and 0.19 (China, Lishu). These root:shoot ratios display the state at the time of maturity or harvest. Few comparable maize trials were found, but root:shoot ratios have been determined at earlier developmental stages. The root:shoot ratios of maize at the R1 growth stage ranged from 0.27 for unstressed maize plants to 0.47 for maize plants with 65 days of water stress in Akron, USA (Benjamin et al. 2014). Moreover, root:shoot ratios of eight maize genotypes varied from 0.4 to 0.7 at silking in Lusignan, France under field conditions (Hébert et al. 2001). In summary, root:shoot ratios might be generally lower in the present data owing to the plants being at a later developmental stage.

It was not possible to determine significant differences between the root:shoot ratios of genotypes. However, some crops appeared to be more flexible than others with regard to root:shoot ratios (Fig. 4, Table 5). Winter wheat in particular showed a broad range of root:shoot ratios not only between study sites, but also within them. In contrast, silage maize genotypes seemed very constant in root:shoot ratios. This suggests that some crops might be more favourable than others when aiming for more root biomass while maintaining yield levels. In crops with rigid root:shoot ratios such as maize, breeding might not be as successful as it might be when aiming for root biomass in flexible crops such as winter wheat. The validity is apparently limited by the scarce data situation, but a range of possible variabilities was still provided and attention drawn to the knowledge gap that limits theoretical estimations and the practical implementation of optimised genotype selection.

Implications

The selection of genotypes with a high root biomass production seems to be a promising easy-to-implement option for enhancing C inputs to agricultural soils, and may contribute to increase SOC stocks. The pressure on agriculture to decrease the CO₂ footprints of their products is increasing. Thus, C sequestration in soils is a much debated climate change mitigation measure that could help compensate for greenhouse gas emissions. However, many measures that increase soil C sequestration compromise yield and productivity. This review demonstrated that genotype selection is a feasible option for increasing root biomass C input to the soil while it could maintain or even enhance yields. Further, we identified a serious lack of data availability on differences in rhizodeposition between varieties of agricultural annual crops. Therefore, it was impossible to include rhizodeposition in this study constituting a considerable uncertainty when estimating root biomass C input to soils that must be addressed in future studies. Nevertheless, this review clearly demonstrated that there is a wide variation in root biomass and root:shoot ratio among genotypes, and breeders should start introducing root biomass as a new criterion for breeding. Additionally, increased root biomass due to deeper roots may stabilise yields under climate change conditions with increased frequency of drought events during vegetation periods, and may therefore serve as a climate change adaptation measure.

Funding Open Access funding enabled and organized by Projekt DEAL. This project has received funding from the European Unions' Horizon 2020 research and innovation programme under grant agreement No. 862695 EJP SOIL.

Data availability The datasets analysed in the current study are available in the electronic supplementary materials.

Declarations

Competing interests The authors have no relevant financial or non-financial interests to disclose.

Open Access This article is licensed under a Creative Commons Attribution 4.0 International License, which permits use, sharing, adaptation, distribution and reproduction in any medium or format, as long as you give appropriate credit to the original author(s) and the source, provide a link to the Creative Commons licence, and indicate if changes were made. The images or other third party material in this article are included in the article's Creative Commons licence, unless indicated otherwise in a credit line to the material. If material is not included in the article's Creative Commons licence and your intended use is not permitted by statutory regulation or exceeds the permitted use, you will need to obtain permission directly from the copyright holder. To view a copy of this licence, visit http://creativecommons.org/licenses/by/4.0/.

References

- Al-Karaki GN, Al-Raddad A (1997) Effects of arbuscular mycorrhizal fungi and drought stress on growth and nutrient uptake of two wheat genotypes differing in drought resistance. Mycorrhiza 7(2):83–88. https://doi.org/10.1007/ s005720050166
- Allard V, Martre P, Le Gouis J (2013) Genetic variability in biomass allocation to roots in wheat is mainly related to crop tillering dynamics and nitrogen status. Eur J Agron 46:68–76. https://doi.org/10.1016/j.eja.2012.12.004
- Anderson R, Bayer PE, Edwards D (2020) Climate change and the need for agricultural adaptation. Curr Opin Plant Biol 56:197–202. https://doi.org/10.1016/j.pbi.2019.12.006
- Bai C, Ge Y, Ashton RW, Evans J, Milne A, Hawkesford MJ et al (2019) The relationships between seedling root screens, root growth in the field and grain yield for wheat. In: Plant Soil 440 (1-2):311–326. https://doi.org/10.1007/ s11104-019-04088-9
- Baruah KK, Bharali A, Mazumdar A, Jha G (2017) Genotypic variation in carbon fixation, δ13C fractionation and grain yield in seven wheat cultivars grown under well-watered conditions. Funct Plant Biol: FPB 44(8):809–819. https:// doi.org/10.1071/FP17029
- Benjamin JG, Nielsen DC, Vigil MF, Mikha MM, Calderon F (2014) Water deficit stress effects on corn (Zea mays, L.) root:shoot ratio. OJSS 04(04):151–160. https://doi.org/10. 4236/ojss.2014.44018
- Bates D, Mächler M, Bolker B, Walker S (2015) Fitting Linear Mixed-Effects Models Using lme4. J Stat Softw 67(1):1– 48. https://doi.org/10.18637/jss.v067.i01
- Bolinder MA, Angers DA, Dubuc JP (1997) Estimating shoot to root ratios and annual carbon inputs in soils for cereal crops. Agric Ecosyst Environ 63(1):61–66. https://doi.org/ 10.1016/S0167-8809(96)01121-8
- Bolinder MA, Janzen HH, Gregorich EG, Angers DA, VandenBygaart AJ (2007) An approach for estimating net primary productivity and annual carbon inputs to soil for common agricultural crops in Canada. Agric Ecosyst Environ 118(1–4):29–42. https://doi.org/10.1016/j.agee. 2006.05.013
- Chaplot V, Mathew I, Clulow A, Shimelis H (2023) Are there wheat cultivars allowing enhanced carbon allocation to soils? Appl Biosci 2(1):115–135. https://doi.org/10.3390/ applbiosci2010010
- Fan J, McConkey B, Wang H, Janzen H (2016) Root distribution by depth for temperate agricultural crops. Field Crop Res 189:68–74. https://doi.org/10.1016/j.fcr.2016.02.013
- Fang Y, Du Y, Wang J, Wu A, Qiao S, Xu B et al (2017) Moderate drought stress affected root growth and grain yield in old, modern and newly released cultivars of winter wheat. Front Plant Sci 8:672. https://doi.org/10.3389/fpls.2017. 00672
- Fischer RAT, Edmeades GO (2010) Breeding and cereal yield Progress. Crop Sci 50:S-85–S-98. https://doi.org/ 10.2135/cropsci2009.10.0564
- Fradgley N, Evans G, Biernaskie JM, Cockram J, Marr EC, Oliver AG et al (2020) Effects of breeding history and crop management on the root architecture of wheat.

Plant Soil 452(1):587–600. https://doi.org/10.1007/ s11104-020-04585-2

- Freschet GT, Pagès L, Iversen CM, Comas LH, Rewald B, Roumet C et al (2021) A starting guide to root ecology: strengthening ecological concepts and standardising root classification, sampling, processing and trait measurements. New Phytol 232(3):973–1122. https://doi.org/ 10.1111/nph.17572
- Hébert Y, Guingo E, Loudet O (2001) The Response of Root/Shoot Partitioning and Root Morphology to Light Reduction in Maize Genotypes. In: Crop Sci 41(2):363– 371. https://doi.org/10.2135/cropsci2001.412363x
- Hirte J, Leifeld J, Abiven S, Oberholzer H-R, Mayer J (2018) Below ground carbon inputs to soil via root biomass and rhizodeposition of field-grown maize and wheat at harvest are independent of net primary productivity. Agric Ecosyst Environ 265:556–566. https://doi.org/10.1016/j. agee.2018.07.010
- Hirte J, Walder F, Hess J, Büchi L, Colombi T, van der Heijden MG, Mayer J (2021) Enhanced root carbon allocation through organic farming is restricted to topsoils. Sci Total Environ 755(Pt 2):143551. https://doi.org/10. 1016/j.scitotenv.2020.143551
- Jacobs A, Poeplau C, Weiser C, Fahrion-Nitschke A, Don A (2020) Exports and inputs of organic carbon on agricultural soils in Germany. Nutr Cycl Agroecosyst 118(3):249–271. https://doi.org/10.1007/ s10705-020-10087-5
- Jahan MAHS, Hossain A, Da Teixeira Silva JA, El Sabagh A, Rashid MH, Barutçular C (2019) Effect of naphthaleneacetic acid on root and plant growth and yield of ten irrigated wheat genotypes. Pak J Bot 51(2). https://doi. org/10.30848/PJB2019-2(11)
- Jobbagy EG, Jackson RB (2000) The vertical distribution of soil organic carbon and its relation to climate and vegetation. Ecol Appl 10(2):423. https://doi.org/10.2307/26411 04
- Jones DL, Hodge A, Kuzyakov Y (2004) Plant and mycorrhizal regulation of rhizodeposition. New Phytol 163(3):459– 480. https://doi.org/10.1111/j.1469-8137.2004.01130.x
- Kätterer T, Bolinder MA, Andrén O, Kirchmann H, Menichetti L (2011) Roots contribute more to refractory soil organic matter than above-ground crop residues, as revealed by a long-term field experiment. Agric Ecosyst Environ 141(1– 2):184–192. https://doi.org/10.1016/j.agee.2011.02.029
- Kätterer T, Bolinder MA, Berglund K, Kirchmann H (2012) Strategies for carbon sequestration in agricultural soils in northern Europe. Acta Agric Scand Sect A Anim Sci 62(4):181–198. https://doi.org/10.1080/09064702.2013. 779316
- Keel SG, Leifeld J, Mayer J, Taghizadeh-Toosi A, Olesen JE (2017) Large uncertainty in soil carbon modelling related to method of calculation of plant carbon input in agricultural systems. Eur J Soil Sci 68(6):953–963. https://doi. org/10.1111/ejss.12454
- Kell DB (2011) Breeding crop plants with deep roots: their role in sustainable carbon, nutrient and water sequestration. Ann Bot 108(3):407–418. https://doi.org/10.1093/ aob/mcr175
- Kell DB (2012) Large-scale sequestration of atmospheric carbon via plant roots in natural and agricultural

ecosystems: why and how. Philos Trans R Soc Lond Ser B Biol Sci 367(1595):1589–1597. https://doi.org/10. 1098/rstb.2011.0244

- Koevoets IT, Venema JH, Elzenga JTM, Testerink C (2016) Roots withstanding their environment: exploiting root system architecture responses to abiotic stress to improve crop tolerance. Front Plant Sci 7:1335. https:// doi.org/10.3389/fpls.2016.01335
- Lal R (2004) Soil carbon sequestration to mitigate climate change. Geoderma 123(1–2):1–22. https://doi.org/10. 1016/j.geoderma.2004.01.032
- Lopes MS, Reynolds MP (2011) Drought adaptive traits and wide adaptation in elite lines derived from resynthesized Hexaploid wheat. Crop Sci 51(4):1617–1626. https://doi. org/10.2135/cropsci2010.07.0445
- Lynch JP (2013) Steep, cheap and deep: an ideotype to optimize water and N acquisition by maize root systems. Ann Bot 112(2):347–357. https://doi.org/10.1093/aob/mcs293
- Lynch JP, Wojciechowski T (2015) Opportunities and challenges in the subsoil: pathways to deeper rooted crops. J Exp Bot 66(8):2199–2210. https://doi.org/10.1093/jxb/ eru508
- Malhi SS, Lemke R (2007) Tillage, crop residue and N fertilizer effects on crop yield, nutrient uptake, soil quality and nitrous oxide gas emissions in a second 4-yr rotation cycle. Soil Tillage Res 96(1–2):269–283. https://doi.org/ 10.1016/j.still.2007.06.011
- Mathew I, Shimelis H, Mutema M, Clulow A, Zengeni R, Mbava N, Chaplot V (2019) Selection of wheat genotypes for biomass allocation to improve drought tolerance and carbon sequestration into soils. J Agron Crop Sci 205(4):385–400. https://doi.org/10.1111/jac.12332
- Menichetti L, Ekblad A, Kätterer T (2015) Contribution of roots and amendments to soil carbon accumulation within the soil profile in a long-term field experiment in Sweden (200). Available online at https://reader.elsevier.com/ reader/sd/pii/S0167880914004903?token=106D52831F 5AAA1A1865C29F2DF573EC8705FCD92135A66CBE A3700C9D1AB1D5738D5FF94B6F5B762F972C1EAF AEAAA6&originRegion=eu-west-1&originCreation= 20220113094705
- Narayanan S, Mohan A, Gill KS, Prasad PVV (2014) Variability of root traits in spring wheat germplasm. PLoS One 9(6):e100317. https://doi.org/10.1371/journal.pone.01003 17
- Niu YF, Chai RS, Jin Gu L, Wang H, Tang CX. Zhang YS (2013) Responses of root architecture development to low phosphorus availability: a review. In: Annals of botany 112 (2):391–408. https://doi.org/10.1093/aob/mcs285
- Norouzi M, Toorchi M, Hosseini Salekdeh Gh, Mohammadi SA, Neyshabouri MR, Aharizad S (2008) Effect of water deficit on growth, grain yield and osmotic adjustment in rapeseed. J Food Agric Environ 6(2):312–318. Available online at https://researchers.mq.edu.au/en/publications/effect-of-water-deficit-on-growth-grain-yield-and-osmot ic-adjustm
- Pausch J, Kuzyakov Y (2018) Carbon input by roots into the soil: quantification of rhizodeposition from root to ecosystem scale. Glob Chang Biol 24(1):1–12. https://doi.org/ 10.1111/gcb.13850

- Paustian K, Lehmann J, Ogle S, Reay D, Robertson GP, Smith P (2016) Climate-smart soils. Nature 532(7597):49–57. https://doi.org/10.1038/nature17174
- Plaza-Bonilla D, Álvaro-Fuentes J, Hansen NC, Lampurlanés J, Cantero-Martínez C (2014) Winter cereal root growth and aboveground-belowground biomass ratios as affected by site and tillage system in dryland Mediterranean conditions. Plant Soil 374(1–2):925–939. https://doi.org/10. 1007/s11104-013-1926-3
- Poeplau C, Don A, Schneider F (2021) Roots are key to increasing the mean residence time of organic carbon entering temperate agricultural soils. Glob Chang Biol 27(19):4921–4934. https://doi.org/10.1111/gcb.15787
- Poorter H, Niklas KJ, Reich PB, Oleksyn J, Poot P, Mommer L (2012) Biomass allocation to leaves, stems and roots: meta-analyses of interspecific variation and environmental control. New Phytol 193(1):30–50. https://doi.org/10. 1111/j.1469-8137.2011.03952.x
- R Core Team (2020) RStudio: Integrated Development for R. RStudio, PBC, Boston, MA. Available online at http:// www.rstudio.com/
- Rauf S, Ahmad Sadaqat H (2008) Effect of osmotic adjustment on root length and dry matter partitioning in sunflower (Helianthus annuus L.) under drought stress. Acta Agric Scand Sect B - Soil Plant Sci 58(3):252–260. https://doi. org/10.1080/09064710701628958
- Riggers C, Poeplau C, Don A, Frühauf C, Dechow R (2021) How much carbon input is required to preserve or increase projected soil organic carbon stocks in German croplands under climate change? Plant Soil 460(1–2):417–433. https://doi.org/10.1007/s11104-020-04806-8
- Rohatgi A (2021) WebPlotDigitizer. Web based tool to extract data from plots, images, and maps. Version 4.5. Available online at https://automeris.io/WebPlotDigitizer, checked on 12/8/2021
- Severini AD, Wasson AP, Evans JR, Richards RA, Watt M (2020) Root phenotypes at maturity in diverse wheat and triticale genotypes grown in three field experiments: relationships to shoot selection, biomass, grain yield, flowering time, and environment. Field Crop Res 255:107870. https://doi.org/10.1016/j.fcr.2020.107870
- Shao H, Shi D, Shi W, Ban X, Chen Y, Ren W et al (2019) Genotypic difference in the plasticity of root system architecture of field-grown maize in response to plant density. Plant Soil 439(1–2):201–217. https://doi.org/10.1007/ s11104-019-03964-8
- Singh AK, Hamel C, Depauw RM, Knox RE (2012) Genetic variability in arbuscular mycorrhizal fungi compatibility supports the selection of durum wheat genotypes for enhancing soil ecological services and cropping systems in Canada. Can J Microbiol 58(3):293–302. https://doi.org/10.1139/w11-140
- Taube F, Vogeler I, Kluß C, Herrmann A, Hasler M, Rath J et al (2020) Yield Progress in forage maize in NW Europebreeding Progress or climate change effects? Front Plant Sci 11:1214. https://doi.org/10.3389/fpls.2020.01214
- Tyagi PK, Pannu RK, Sharma KD, Chaudhary BD, Singh DP (2004) Post-anthesis dry-matter accumultaion and its partitioning in different wheat (Triticum aestivum) genotypes under varying growing environments. Indian J Agron 49:163–167

- van de Broek M, Ghiasi S, Decock C, Hund A, Abiven S, Friedli C et al (2020) The soil organic carbon stabilization potential of old and new wheat cultivars: a 13CO2labeling study. Biogeosciences 17(11):2971–2986. https:// doi.org/10.5194/bg-17-2971-2020
- van Noordwijk M, de Willigen P (1987) Agricultural concepts of roots: from morphogenetic to functional equilibrium between root and shoot growth. Neth J Agric Sci 35:487–496
- Vazquez-Carrasquer V, Laperche A, Bissuel-Bélaygue C, Chelle M, Richard-Molard C (2021) Nitrogen uptake efficiency, mediated by fine root growth, early determines temporal and genotypic variations in nitrogen use efficiency of winter oilseed rape. Front Plant Sci 12:641459. https://doi.org/10.3389/fpls.2021.641459
- Wickham H, Averick M, Bryan J, Chang W, McGowan L, François R et al (2019) Welcome to the Tidyverse. JOSS 4(43):1686. https://doi.org/10.21105/joss.01686

- Xu H, Vandecasteele B, Maenhout P, Pannecoucque J, de Neve S, Sleutel S (2020) Maize root biomass and architecture depend on site but not on variety: consequences for prediction of C inputs and spread in topsoil based on root-toshoot ratios. Eur J Agron 119:126121. https://doi.org/10. 1016/j.eja.2020.126121
- Zhu Y-H, Weiner J, Yu M-X, Li F-M (2019) Evolutionary agroecology: trends in root architecture during wheat breeding. Evol Appl 12(4):733–743. https://doi.org/10. 1111/eva.12749

Publisher's note Springer Nature remains neutral with regard to jurisdictional claims in published maps and institutional affiliations.