

Schweizerische Eidgenossenschaft Confédération suisse Confederazione Svizzera Confederaziun svizra Eidgenössisches Departement für Wirtschaft, Bildung und Forschung WBF

Agroscope

## Development of an easy-to-implement pesticide-related food product score: potential and limitations

Cédric Furrer<sup>1</sup>, Laura Iten<sup>1\*</sup>, Thomas Nemecek<sup>1</sup> and Gérard Gaillard<sup>1</sup>

1) Agroscope, Research group Life Cycle Assessment, Reckenholzstrasse 191, CH-8046 Zurich, Switzerland

\* Current address: agroecology.science Ltd., Horngasse 5, CH-5070 Frick, Switzerland

SETAC Dublin, 02.05.2023

# Consumer information by the «M-Check PPP» score

- PPP = plant protection product
- Aim: be <u>simple</u>, <u>intuitive</u>, <u>easy</u>
  <u>comprehensible</u> and
  <u>communicable</u>, <u>transparent</u>
- Similar scores have already been developed for climate change impacts and animal welfare (M-Check sustainability rating (2022))





### Aim of «M-Check PPP»



Inform consumer about the **environmental impact from pesticide use** arising from agricultural production of food products.

High score = low environmental impact

The order of magnitude of the environmental impact depends on several factors/variables ...

- plant protection product (PPP) / active ingredient
- amount of PPP used
- time of application of PPP to the crop (crop growth stage)
- application technique
- surrounding ecosystem (waters, soil type, animal species present...)
- etc.



Develop a **robust method** based on <u>registered PPP</u> from seven preselected food products, which is able to:



approximate the theoretical **freshwater ecotoxicity potential from PPP use during production** of the food products



Parameters considered = <u>country</u> of origin of the food product, <u>list of registered PPP</u>, <u>production guidelines</u>



Transform the results of the ecotoxicity potential into a **scoring system** 

### Food products and production/label systems considered

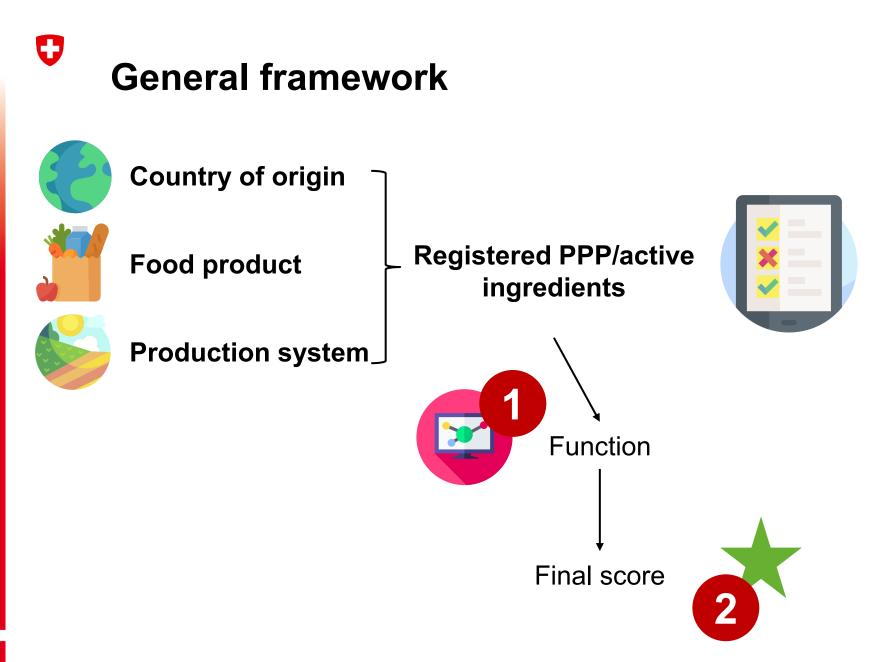
Food product	Country /Area	<b>Conventional</b> production	<b>Migros</b> guidelines	Integrated production	<b>Organic</b> prod.	Demeter	Max Havelaar
Potato	CH	X (CHC)		Х	Х (СНО)	Х	
Apple	CH	X (CHC)	X (MP)	Х	Х (СНО)		
Apple	EU	X (EUC)			X (EUO)		
Wheat	CH	X (CHC)		Х	Х (СНО)		
Wheat	EU	X (EUC)			X (EUO)		
Rapeseed	СН	X (CHC)		Х	Х (СНО)		
Rapeseed	EU	X (EUC)			X (EUO)		
Sugar beet	СН	X (CHC)		Х	Х (СНО)		
Sugar beet	DE	X (EUC)			X (EUO)		
Carrot	СН	X (CHC)		Х	Х (СНО)	Х	
Banana	Central America	X (GG)	X (WWF)		X (EUO)	х	X (WWF)

EUC: EU regulation on conventional productionEUO: EU regulation on organic productionCHC: Proof of Ecological PerformanceCHO: CH regulation on organic production

**GG:** GlobalGap (scenario considering all PPP)

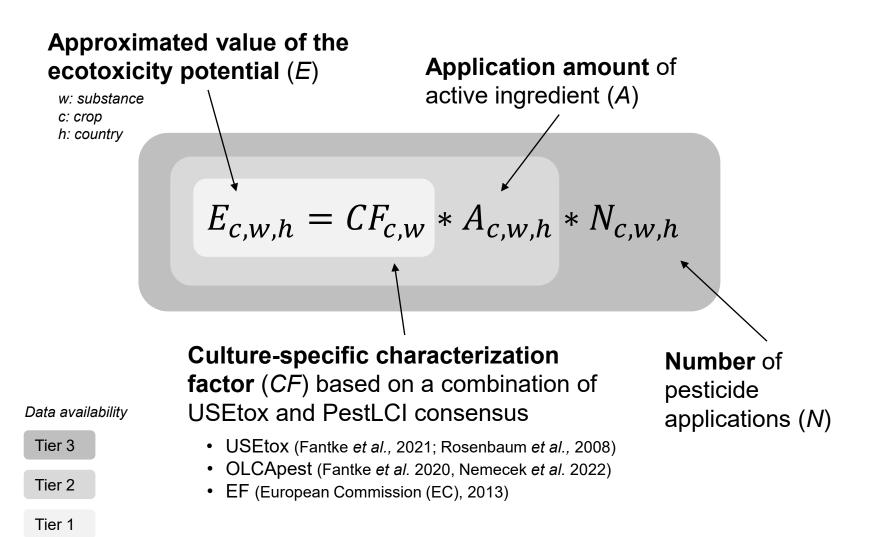
**WWF:** World Wide Fund for Nature (based on WHO guidelines and PAN list)

MP: Internal guidelines at Migros for pomaceous fruit production



### Opproximation of ecotoxicity potential

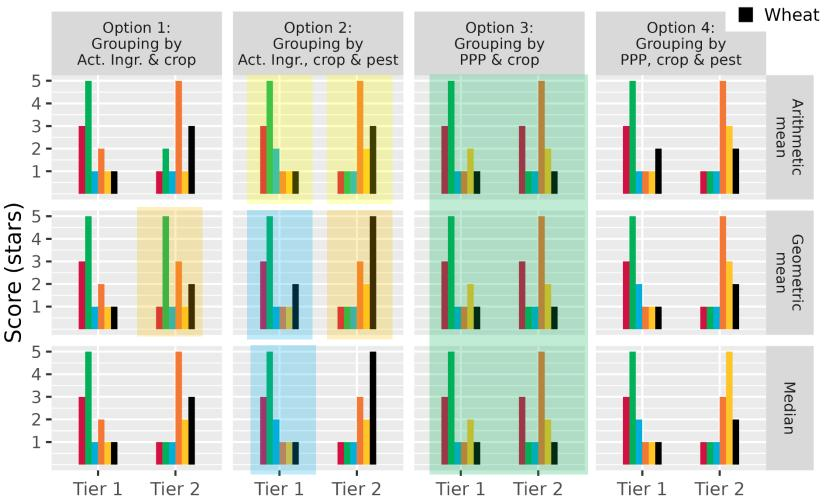
Approach based on the pesticide consensus (UNEP, 2019; European Commission, 2017)



Agroscope



#### Results for Switzerland, conventional production



Apple

Carrot

Potato

Rapeseed

Sugar beet

Agroscope

### Factors impacting ecotoxicity results

### External factors

- Inclusion/Exclusion of PPP or active ingredients
  - Country-specific
  - Guidelines for production/label system
- Changes in **CF value** (e.g. from newer method versions)

#### Internal factors

- Type of data aggregation applied (e.g. mean vs. geometric mean)
- Selected CF value (e.g. different depending on which source used)
- **Data availability** (e.g. application amount)

0

### Factors impacting score results



0

The star system depends largely on the **type of system used** (logarythmic vs. non-logarythmic, range vs. group size, etc.)



- PPP field data from agricultural production from Swiss farms has been used to verify results
- Comparisons were made for:
  - 6 food products, 2 production/label systems, 1 star system, 3 data availabilities



23 of 36 combinations (64%) had identical star results



5 of 36 comb. (14%) had a difference of one star



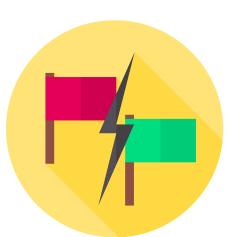
8 of 36 comb. (**22%**) had a difference of two or more stars

### Limitations of the method

#### Due to limited data availability,

the following points (among others) can not be considered currently:

- Yield of the crop
- Differentiation between crop varieties



- Other downstream processes in the supply chain (e.g. PPP use for storage)
- Integration of farm-specific PPP data

#### **Further limitations**

- Location- and application-specific parameters (e.g. rainfall, soil type, etc.)
- Impact of PPP on human health, on terrrestrial and marine ecosystems as well as PPP residues on food products.
- Agricultural policy measures (e.g. buffer strips, drift reduction, etc.)

### **Conclusion and outlook**

- The method developed evaluates <u>potential</u> effects of PPP use from agricultural production on freshwater ecotoxicity based on PPP which could be used according to pesticide registration and production guidelines
- The method provides plausible results for investigated food products and can be applied with reasonable effort
- An under- or overestimation of the ecotoxicity potential compared to reality is possible, since the estimation corresponds by definition to a potential and not to the effective ecotoxicity calculated by measured data
- Limitations are mainly due to **limited data availability**

#### Outlook

- Ensure method robustness by applying it to a larger sample of food products and make adjustments, if needed
- Develop an approach to score compound food products

O

### References

- European Commission. (2017). PEFCR Guidance document Guidance for the development of Product Environmental Footprint Category Rules (PEFCRs), Version 6.3. <u>https://ec.europa.eu/environment/eussd/smgp/pdf/PEFCR\_guidance\_v6.3.pdf</u>
- 2013/179/EU: Commission Recommendation of 9 April 2013 on the use of common methods to measure and communicate the life cycle environmental performance of products and organisations Text with EEA relevance, 1-210 124 (2013). <u>https://eur-lex.europa.eu/legal-</u> <u>content/EN/TXT/?uri=CELEX:32013H0179</u>
- Fantke, P., Antón, A., Basset-Mens, C., Nemecek, T., ... (2020): OLCA-Pest Final Project Report. Deliverable number D1.5b, 1-12.
- Fantke, P., Chiu, W. A., Aylward, L., ... (2021). Exposure and toxicity characterization of chemical emissions and chemicals in products: global recommendations and implementation in USEtox. *The International Journal of Life Cycle Assessment*, 26(5), 899-915. <u>https://doi.org/10.1007/s11367-021-01889-y</u>
- M-Check sustainability rating (2022), www.m-check.ch, accessed 28.03.2023.
- Nemecek, T., Antón, A., Basset-Mens, C., ... (2022). Operationalising emission and toxicity modelling of pesticides in LCA: the OLCA-Pest project contribution. *The International Journal of Life Cycle Assessment*, 27(4), 527-542. <u>https://doi.org/10.1007/s11367-022-02048-7</u>
- Rosenbaum, R. K., Bachmann, T. M., Gold, L. S., ... (2008). USEtox—the UNEP-SETAC toxicity model: recommended characterisation factors for human toxicity and freshwater ecotoxicity in life cycle impact assessment. *The International Journal of Life Cycle Assessment*, *13*(7), 532. <u>https://doi.org/10.1007/s11367-008-0038-4</u>
- UNEP. (2019). Global Guidance on Environmental Life Cycle Impact Assessment Indicators Volume 2. <u>https://www.lifecycleinitiative.org/training-resources/global-guidance-for-life-cycle-impact-assessment-indicators-volume-2/</u>
























Contact: Cédric Furrer cedric.furrer@agroscope.admin.ch



















